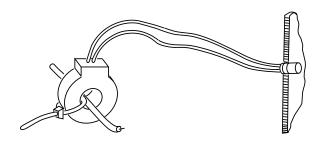
# Low Cost Remote Current Indicator

## CR2550 Series



PART NUMBERS		
Part Number	LED Color	Turn On Point (1 pass)
CR2550-R	Red	0.75 AAC
CR2550-G	Green	1.5 AAC
CR2550-B	Blue	1.0 AAC
CR2550-W	White	0.75 AAC
CR2550-Y	Yellow	1.0 AAC
CR2550-A	Amber	1.5 AAC



Typical Installation

-Available in Custom Lengths Contact Factory for details

The CR2550 Series Remote Current Indicators are designed as a low cost method for providing a visual indication of electrical current flow. The current-carrying wire is routed through the window opening in the current sensing transformer. Attached to the transformer is a high efficiency, bipolar LED that illuminates when the current is above the turnon point. The indicator is available as standard with an 11 inch long lead and a red, green, blue, white, amber or yellow LED indicator.

## **Applications**

Monitor Status of Heater Elements

Observe Remote Loads

Indicate Phase Loss

Monitor Motor Operation

#### **Features**

Self Powered

Red, Green, Blue, White, Yellow and Amber Indicators

Low fixed trip point

Low Cost for high Volume OEM Applications

### **Specifications**

20 AAC Max, 600 VAC Max rating

Thermoplastic Case Material

14.2 g / 0.5 oz weight

50 - 400 Hz Bandwidth

-30°C to +60°C Operating Temperature

-55°C to +85°C Storage Temperature

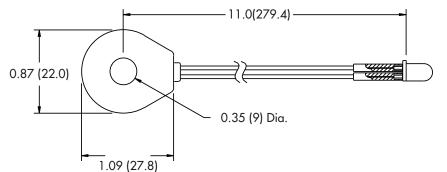
T-1<sup>3/4</sup>, Bipolar, Red/Red or Green/Green Diffused, Indicator is supplied with LED attached to current sensing transformer. Supplied with both one-piece press in lens and two-piece mounting clip.

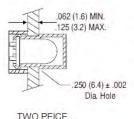
Weight 0.03 LBS.

## **Regulatory Agencies**

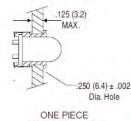








LENS MOUNTING



MOUNTING CLIP



3500 Scarlet Oak Blvd. St. Louis MO USA 63122 V: 636-343-8518 F: 636-343-5119

Web: http://www.crmagnetics.com 79



