DIN RAIL / PANEL MOUNT, RMS



Single Element 0.1 - 600 VDC Input Range

If you need a relay output, use a CR3395. See Section for Details.

The **CR5300** Series, DC Voltage Transducers and Transmitters, are designed to provide an output DC signal that is proportional to the input DC voltage. These devices are especially suited for applications with a current shunt to monitor DC current.

Applications

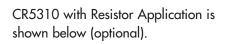
Power Supply over/under sensing Battery chargers and systems Mobile applications Power sensing

Features

Output isolated from input Available with 0-5 VDC, 0-10 VDC or 4 - 20 mADC outputs 35mm DIN rail or panel mount Connection diagram printed on case

Regulatory Agencies

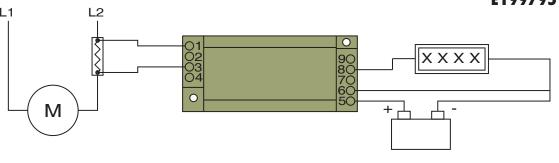
Recognized to meet UL 61010B-1 Constructed to meet CAN/CSA-C22.2, No. 61010-1-2004 Meets requirement of IEC 61010-1 and BS EN 61010-1











Add suffix for input range

PART NUMBERS						
CR5310	-		Single Element with ± 5 VDC output			
CR5311	-		Single Element with ± 10 VDC output			
CR5320	-		Single Element with 4 - 20 mADC output			

NOTE: CR5300 Series is available with 12V Power Supply. Use same application as 24V Power Supply. Example Part Number: CR5310-300-12V

0-1 VDC

0-5 VDC 0-10 VDC 0-50 VDC 0-150 VDC 0-200 VDC

Ranges available up to and including 1,000 VDC

E-mail: sales@crmagnetics.com

* UL Recognized up to 300 Vdc

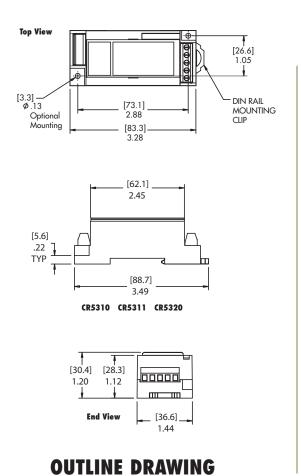


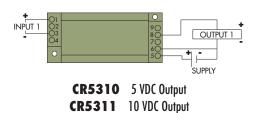


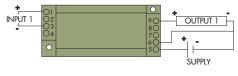
DIN RAIL / PANEL MOUNT, RMS

SPECIFICATIONS

Basic Accuracy:	1.0 %	Supply Voltage:	. 24 VDC ±10%	
Linearity:	10% to 100% FS	Frequency Range:	DC only	
Thermal Drift:	500 PPM/°C	Output Load:	4-20 mADC - 0 to	Ω 008 c
Operating Temperature:	0°C to +50°C		0-5 VDC - 2K Ω d	or Greater
Installation Category:	CAT II	Relative Humidity:	5% to 95%, Non-	-Condensing
Isolation Voltage:	2500KVRMS/1mA/1Sec	Supply Current:		
Vibration Tested To:	IEC 60068-2-6,1995	CR5310:	. Typical 35mA	Max 40mA
Pollution Degree:	2	CR5320:	. Typical 35mA	Max 40mA
Altitude:	2000 meter max.	Torque Specs.:	3.0 inch lbs. (0.4)	Nm)
Response Time:	250 ms. max.	Weight:	. 0.5 lbs.	
Insulation Voltage:	2500 VDC			
Cleaning:	Water-dampened cloth			







CR5320 4 - 20 mADC Output

CONNECTION DIAGRAM

NOTE: The building installation must have a switch or circuit-breaker that is in close proximity and within easy reach of the operator. The switch or circuit breaker shall be marked as the disconnecting device for the equipment.



Web: http://www.crmagnetics.com 49 E-mail: sales@crmagnetics.com